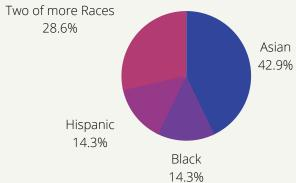
Rise Together-Boston

Student Outcomes and Program Report

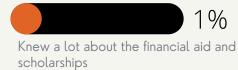
HS Student Demographics & Pre-Program Outcomes

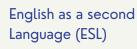
Student Demographics Two of more Races



Pre-Program Student Knowledge





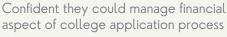








38%





Wanted to learn more about the college application process

RT-B Student Post-Program Outcomes

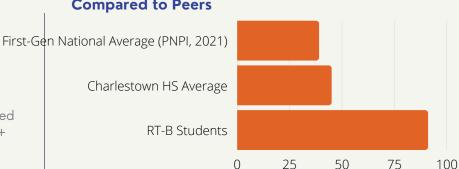


RT-B Peer Advisors supported 11 Students in submitting 40+ college applications

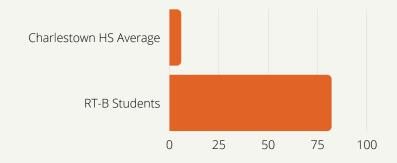


100% successfully applied to college and completed their financial aid applications with RT-B's assistance.

4-Year College Enrollment Rate for RT-B Students Compared to Peers



Proportion of Students Who Applied to Partner University from Partner HS



"Whether I get it or not I still want to thank you for all your support again because I never would've put my foot forward without your motivation. Feels good to try and get that far."

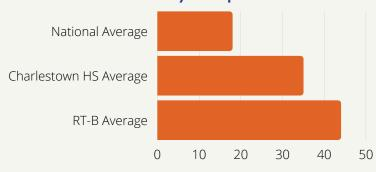
- RT-B Student



Program Satisfaction



Northeastern University Acceptance Rate



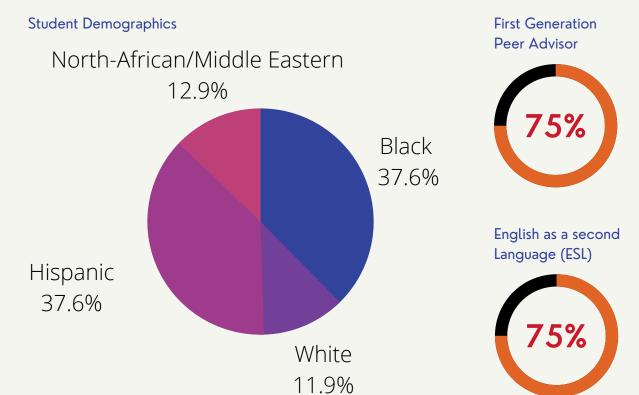
Rise Together 2021 Outcomes Team



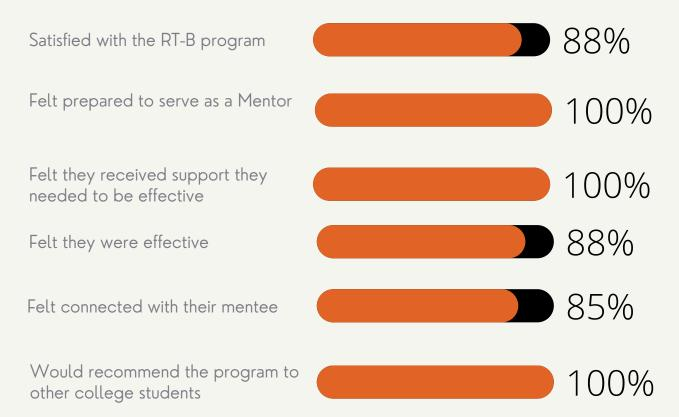
Rise Together-Boston

Mentor Outcomes

Mentor Demographics

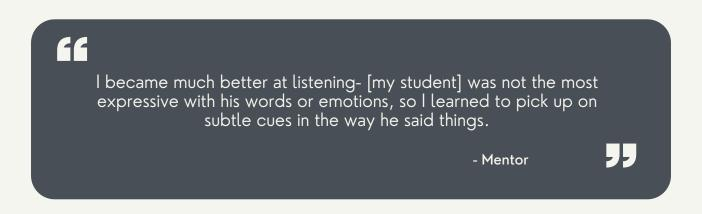


Mentor Post-Program Outcomes



I feel like it taught me that I am very patient and have some great communication and leadership skills. I felt like I had them before but I think I was able to highlight them effectively.

- Mentor



Rise Together 2021 Outcomes Team

